

# South Carolina State University

**Budget Request FY 2020-2021** 

**House Ways and Means Committee January 28, 2020** 

James E. Clark, President

### FY2019-2020 State Funding Recap

| STATE              |
|--------------------|
| UNIVERSITY<br>1896 |
|                    |

| ID Title |                  | Classification | Category                            | Amount    |
|----------|------------------|----------------|-------------------------------------|-----------|
| 1        | Part 1A - H.4000 | Recurring      | In-State Tuition Mitigation Funding | \$919,875 |

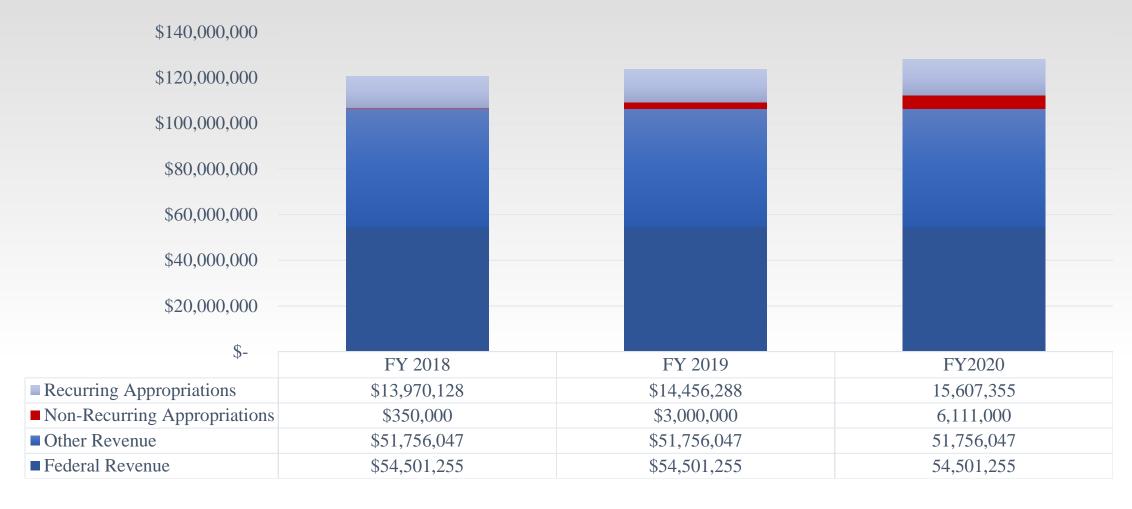
| ID | Title   | Classification | Category                                       | Amount    |
|----|---|----------------|--|-----------|
| 1  | 1 Capital Reserve Fund H.4001 Non-recurring Information Technology Upgrades |                | \$1,690,00                                     |           |
| 2  | Capital Reserve Fund<br>H.4001  | Non-recurring  | Student Center Renovation                      | 3,361,000 |
| 3  | Capital Reserve Fund<br>H.4001  | Non-recurring  | Speech Pathology Program Updates               | 310,000   |
| 4  | Capital Reserve Fund<br>H.4001  | Non-recurring  | Demolition of Mays Halls and Queens<br>Village | 750,000   |

### FY2019-2020 State Funding Recap (continued)

| ID | Title                  | Classification              | Purpose               | Amount      |
|----|------------------------|-----------------------------|-----------------------|-------------|
| 1  | Part 1B Section 3 H660 | Lottery Expenditure Account | University Operations | \$2,500,000 |

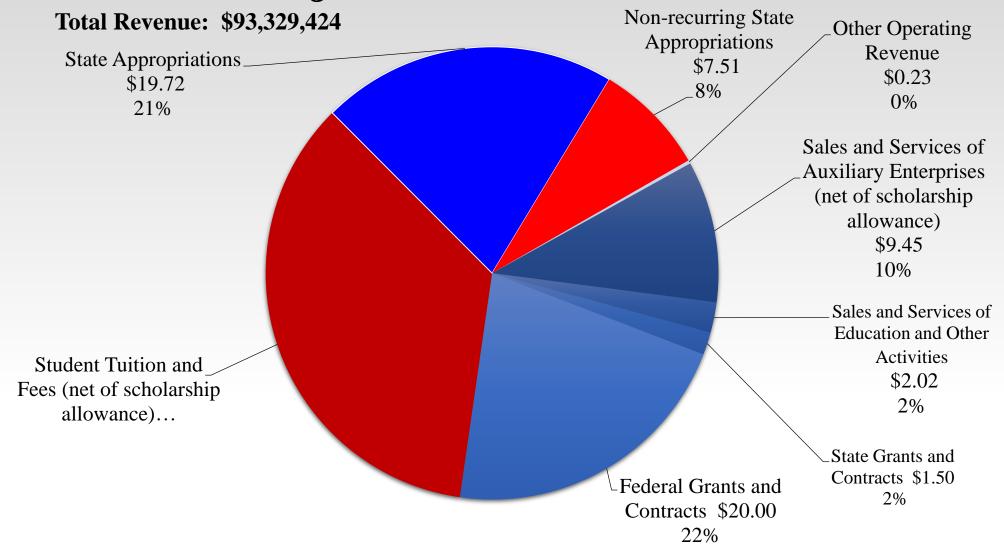
### **Appropriations History**





### FY2020 Projected Current Revenue

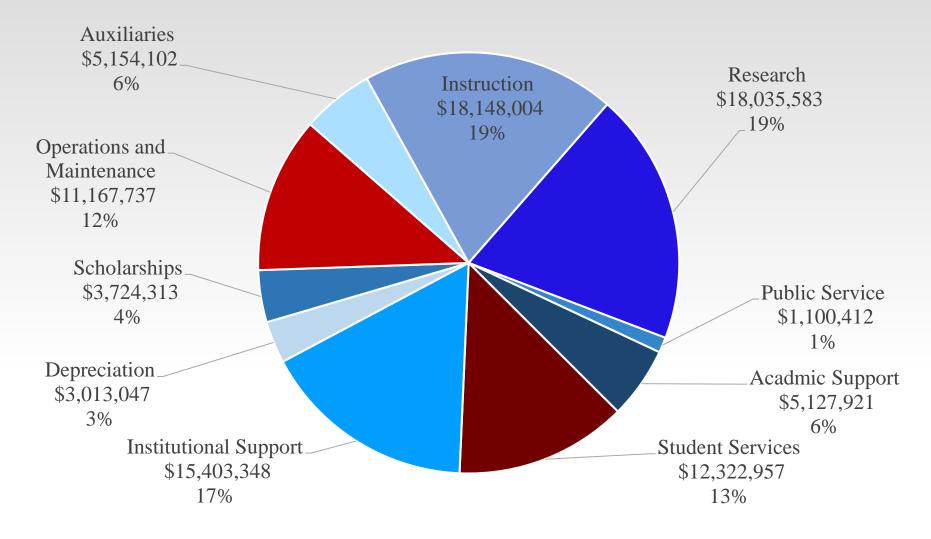




### FY2020 Projected Current Expense



Total: \$93,197,424



## FY2020-2021 Budget Request



|  |            | Request |
|--|------------|---------|
| ID Description   | Amount     | Type    |
| 1 Critical Positions                                       | 1,220,000  | R       |
| 2 Student Success, Enrollment and Retention                | 850,000    | NR      |
| 3 Student Success, Enrollment and Retention                | 11,965,800 | R       |
| 4Enhancing ADA Compliance at SC State                      | 2,210,000  | NR      |
| 5 Campus Network and Security Enhancements                 | 2,239,000  | NR      |
| 6 Truth Hall Renovations                                   | 15,000,000 | C       |
| 7 Student Activity, Learning and Innovation Center         | 25,000,000 | C       |
| 8 Increasing Speech Pathology Graduates for South Carolina | 2,009,860  | R       |
| 9 Martin Luther King Auditorium Renovations                | 500,000    | C       |
| 10 Mechanical Engineering with an Aerospace Emphasis       | 240,000    | R       |
| 11 Mechanical Engineering with an Aerospace Emphasis       | 226,000    | NR      |
| 12 Matching Funds to Increase Research Grants              | 2,429,500  | NR      |

### FY2020-2021 Budget Request (continued)

|  |               | Request |
|--|---------------|---------|
| ID Description   | Amount        | Type    |
| Masters in Transportation with a Concentration in Infrastructure |               |         |
| 13 Engineering   | 786,000       | R       |
| 14 Wilkinson Hall  | 2,000,000     | C       |
| 15 Transportation Research and Conference Center                 | 2,545,016     | NR      |
| 16 Roof Replacement - Phase II                                   | 2,658,300     | C       |
| 17 Roof Replacement - Phase III                                  | 2,541,200     | C       |
| 18 Demolition of Nix and Rowe Hall                               | 500,000       | C       |
| 19 University Track and Field Renovations and Upgrades           | 1,000,000     | С       |
| 20I. P. Stanback Museum and Planetarium Renovations              | 600,000       | C       |
| 21 New Residence Hall  | 15,000,000    | C       |
| 22 Storm Water Infrastructure Renovations                        | 4,000,000     | C       |
| Fine Arts Center Improvements                                    | 200,000       | C       |
| 24 Health Science Institute                                      | 50,000        | NR      |
| 25 Smith Hammond Middleton Improvements                          | 1,325,000     | C       |
| 26 Band Uniforms and Instruments                                 | 650,000       | NR      |
| Total Request  | \$ 97,745,676 |         |

### FY2020-2021 Recurring Budget Request

Total Recurring Budget Request \$ 16,221,660

| ID | Request                                     | <b>Amount Requested</b> | Description                     | Notes |
|----|---|-------------------------|---------------------------------|-------|
| 1  | Critical Positions - Priority 1             | \$ 1,220,000            | Add staff to enhance            |       |
|    |   |                         | accounting standards and        |       |
|    |   |                         | financial reporting, strengthen |       |
|    |   |                         | the university's public brand   |       |
|    |   |                         | and awareness, and strengthen   |       |
|    |   |                         | the university's development    |       |
|    |   |                         | activities                      |       |
| 2  | Student Success, Enrollment and Retention - | \$ 11,965,800           | To improve the success,         | *     |
|    | Priority 3                                  |                         | retention and graduation rates  |       |
|    |   |                         | of our students with            |       |
|    |   |                         | scholarship funds, a tutorial   |       |
|    |   |                         | center, online degrees and      |       |
|    |   |                         | certificates, lab, assessment   |       |
|    |   |                         | center, and increased           |       |
|    |   |                         | communication and marketing     |       |
|    |   |                         | of the university               |       |

<sup>\*</sup>This request was included in the budget request to the Governor. The amount requested and/or the description was amended.

<sup>\*\*</sup> This is a new request that was not included in the budget request to the Governor.

### FY2020-2021 Recurring Budget Request

Total Recurring Budget Request \$ 16,221,660

| ID | Request                                       | <b>Amount Requested</b> | Description                     | Notes |
|----|---|-------------------------|---------------------------------|-------|
| 3  | Increasing Speech Pathology Graduates for     | \$ 2,009,860            | Build the program with          |       |
|    | South Carolina - Priority 8                   |                         | qualified faculty and increase  |       |
|    |   |                         | the number of graduates         |       |
| 4  | Mechanical Engineering with an Aerospace      | \$ 240,000              | Build the program with          |       |
|    | Emphasis - Priority 10                        |                         | qualified faculty and provide   |       |
|    |   |                         | research experience to students |       |
| 5  | Masters in Transportation with a              | \$ 786,000              | Build the program with          |       |
|    | Concentration in Infrastructure Engineering - |                         | qualified faculty and provide   |       |
|    | Priority 13                                   |                         | research experience to students |       |

### FY2020-2021 Non-Recurring Budget

Request



| Total | <b>Non-Recurring Budget Request</b> | \$<br>8,654,500 |
|-------|-------------------------------------|-----------------|
|       |                                     |                 |

| ID | Request                                    | <b>Amount Requested</b> | Description                         | Notes |
|----|--|-------------------------|-------------------------------------|-------|
| 1  | Student Success Enrollment and Retention - | \$ 850,000              | Enhance campus facilities and       | *     |
|    | Priority 2                                 |                         | student quality of life by          |       |
|    |  |                         | improving financial aid,            |       |
|    |  |                         | admissions, student accounts,       |       |
|    |  |                         | and the student center.             |       |
| 2  | Enhancing ADA Compliance at SC State -     | \$ 2,210,000            | Upgrade the campus to ADA           |       |
|    | Priority 4                                 |                         | regulations                         |       |
| 3  | Campus Network and Security Enhancements - | \$ 2,239,000            | Add, repair, and upgrade            | **    |
|    | Priority 5                                 |                         | campus fencing and gates.           |       |
|    |  |                         | Install electronic residential hall |       |
|    |  |                         | access. Technology upgrades to      |       |
|    |  |                         | support SC State's designation      |       |
|    |  |                         | as Academic Center of               |       |
|    |  |                         | Excellence in Cyber Defense         |       |
|    |  |                         | Education.                          |       |

<sup>\*</sup>This request was included in the budget request to the Governor. The amount requested and/or the description was amended.

<sup>\*\*</sup> This is a new request that was not included in the budget request to the Governor.

### FY2020-2021 Non-Recurring Budget

Request



| <b>Fotal Non-Recurring Budget Request</b> | \$ | 8,654,500 |
|---|----|-----------|
|---|----|-----------|

| ID | Request                                      | <b>Amount Requested</b> | Description                    | Notes |
|----|--|-------------------------|--------------------------------|-------|
| 4  | Mechanical Engineering with an Aerospace     | \$ 226,000              | Fund the program with needed   |       |
|    | Emphasis - Priority 11                       |                         | supplies and equipment         |       |
| 5  | Matching Funds to Increase Research Grants - | \$ 2,429,500            | Funds to match Federal funding |       |
|    | Priority 12                                  |                         | requirements                   |       |
| 6  | Health Science Institute - Priority 24       | \$ 50,000               | Fund exercise prescription     | **    |
|    |  |                         | equipment, a wireless EMG      |       |
|    |  |                         | System, and a portable         |       |
|    |  |                         | Metabolic Analyzer             |       |
| 7  | Band Instruments and Uniforms - Priority 26  | \$ 650,000              | Purchase university band       |       |
|    |  |                         | instruments and uniforms       |       |

<sup>\*</sup>This request was included in the budget request to the Governor. The amount requested and/or the description was amended.

<sup>\*\*</sup> This is a new request that was not included in the budget request to the Governor.

#### **Total Capital Budget Request**

| <b>\$</b> | 72,869,516 | - |
|-----------|------------|---|
| <b>3</b>  | 14,009,310 | , |

| ID | Request                                   | <b>Amount Requested</b> | Description                      | Notes |
|----|---|-------------------------|----------------------------------|-------|
| 1  | Truth Hall - Priority 6                   | \$ 15,000,000           | Renovate residential hall        |       |
| 2  | Student Activity, Learning and Innovation | \$ 25,000,000           | Build a student center with      | **    |
|    | Center - Priority 7                       |                         | social, academic, innovation     |       |
|    |   |                         | and fun-learning                 |       |
| 3  | Martin Luther King, Jr. Auditorium        | \$ 500,000              | Restore and renovate the         | *     |
|    | Renovations - Priority 9                  |                         | Martin Luther King, Jr.          |       |
|    |   |                         | Auditorium to bridge the         |       |
|    |   |                         | university and community.        |       |
|    |   |                         | Sound, video, lighting, and      |       |
|    |   |                         | building upfit.                  |       |
| 4  | Wilkinson Hall Renovations - Priority 14  | \$ 2,000,000            | Preserve a university asset and  |       |
|    |   |                         | create a one-stop shop for       |       |
|    |   |                         | students to conduct financial    |       |
|    |   |                         | business with financial aid, the |       |
|    |   |                         | registrar's office, veteran      |       |
|    |   |                         | affairs, and other student       |       |
|    |   |                         | support areas                    |       |

<sup>\*</sup>This request was included in the budget request to the Governor. The amount requested and/or the description was amended.

<sup>\*\*</sup> This is a new request that was not included in the budget request to the Governor.

**Total Capital Budget Request** 

\$ 72,869,516

| ID | Request                                    | <b>Amount Requested</b> | Description                      | Notes |
|----|--|-------------------------|----------------------------------|-------|
| 5  | Transportation Research and Conference     | \$ 2,545,016            | Construction of a transportation |       |
|    | Center - Priority 15                       |                         | research and conference center   |       |
|    |  |                         | to support the Master of         |       |
|    |  |                         | Science in transportation        |       |
|    |  |                         | degree                           |       |
| 6  | Roof Replacement Phase II - Priority 16    | \$ 2,541,200            | Roof replacement on academic,    |       |
|    |  |                         | administrative, and residential  |       |
|    |  |                         | buildings                        |       |
| 7  | Roof Replacement Phase III - Priority 17   | \$ 2,658,300            | Roof replacement on academic,    |       |
|    |  |                         | administrative, and residential  |       |
|    |  |                         | buildings                        |       |
| 8  | Demolition of Nix and Rowe Hall - Priority | \$ 500,000              | Demolish deteriorating           |       |
|    | 18   |                         | buildings                        |       |

SC STATE UNIVERSITY 1896

#### **Total Capital Budget Request**

\$ 72,869,516

| ID | Request                                    | <b>Amount Requested</b> | Description                     | Notes |
|----|--|-------------------------|---------------------------------|-------|
| 9  | University Track and Field Renovations and | \$ 1,000,000            | Resurfacing and upgrades to     | *     |
|    | Upgrades - Priority 19                     |                         | the university track and field  |       |
|    |  |                         | area. Improvements will         |       |
|    |  |                         | benefit the community and       |       |
|    |  |                         | university.                     |       |
| 10 | I. P. Stanback Museum and Planetarium -    | \$ 600,000              | Restore and renovate the I. P.  |       |
|    | Priority 20                                |                         | Stanback Museum and             |       |
|    |  |                         | Planetarium to bridge the       |       |
|    |  |                         | university and community.       |       |
|    |  |                         | Roof, HVAC, and                 |       |
|    |  |                         | waterproofing.                  |       |
| 11 | New Residence Hall - Priority 21           | \$ 15,000,000           | Build a new residence hall, 250 | **    |
|    |  |                         | beds.                           |       |

<sup>\*</sup>This request was included in the budget request to the Governor. The amount requested and/or the description was amended.

<sup>\*\*</sup> This is a new request that was not included in the budget request to the Governor.

SC STATE UNIVERSITY 1896

#### **Total Capital Budget Request**

\$ 72,869,516

| ID | Request                                     | <b>Amount Requested</b> | Description                    | Notes |
|----|---|-------------------------|--------------------------------|-------|
| 12 | Storm Water Infrastructure Renovations -    | \$ 4,000,000            | Additional storm water piping  |       |
|    | Priority 22                                 |                         | around academic and auxiliary  |       |
|    |   |                         | buildings. These upgrades will |       |
|    |   |                         | increase university safety and |       |
|    |   |                         | infrastructure.                |       |
| 13 | Fine Arts Center Improvements - Priority 23 | \$ 200,000              | Restore and renovate the Fine  | **    |
|    |   |                         | Arts Center to bridge the      |       |
|    |   |                         | university and community.      |       |
|    |   |                         | Sound and lighting             |       |
|    |   |                         | improvements.                  |       |
| 14 | Smith Hammond Middleton Improvements -      | \$ 1,325,000            | Restore and renovate the Smith |       |
|    | Priority 25                                 |                         | Hammond Middleton (SHM)        |       |
|    |   |                         | building to bridge the         |       |
|    |   |                         | university and community.      |       |
|    |   |                         | HVAC, ceiling, and seating     |       |
|    |   |                         | improvements.                  |       |

<sup>\*</sup>This request was included in the budget request to the Governor. The amount requested and/or the description was amended.

<sup>\*\*</sup> This is a new request that was not included in the budget request to the Governor.

### **Other Fund Request**



SC State University did not request a change to the Other Fund authorization

### **Federal Fund Request**



SC State University did not request a change to the Federal Fund authorization

## **FTE Request**



SC State University did not request additional FTEs

### **Provisos**

|   | 2 | 닸   | 슈 | 1 |
|---|---|-----|---|---|
|   |   | VER |   |   |
| , |   | 189 | 6 |   |

| Proviso | Description  | Action |
|---------|--|--------|
| 117.1   | State Institutions - Revenue and Income  | Keep   |
| 117.2   | Universities and Colleges - Allowance for Presidents   | Keep   |
| 3.4     | Education Lottery Funding  | Keep   |
| 3.6     | Technology   | Keep   |
|         | Procurement restrictions originated under 2015-2016 appropriations Bill H. 3701 Part 1B Section 19 (SCSU: Loan Funds) and letter from SC Department of Administration (formerly SC Budget and Control Board) dated May 2, 2014 | Delete |



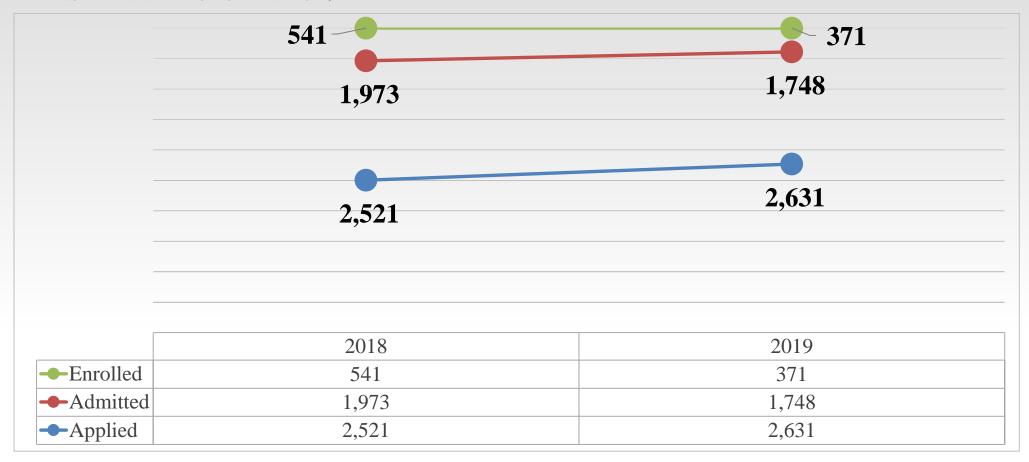
| Term      | Headcount | FTE   |
|-----------|-----------|-------|
| Fall 2018 | 3,022     | 2,640 |
| Fall 2019 | 2,479     | 2,328 |

# Appendix

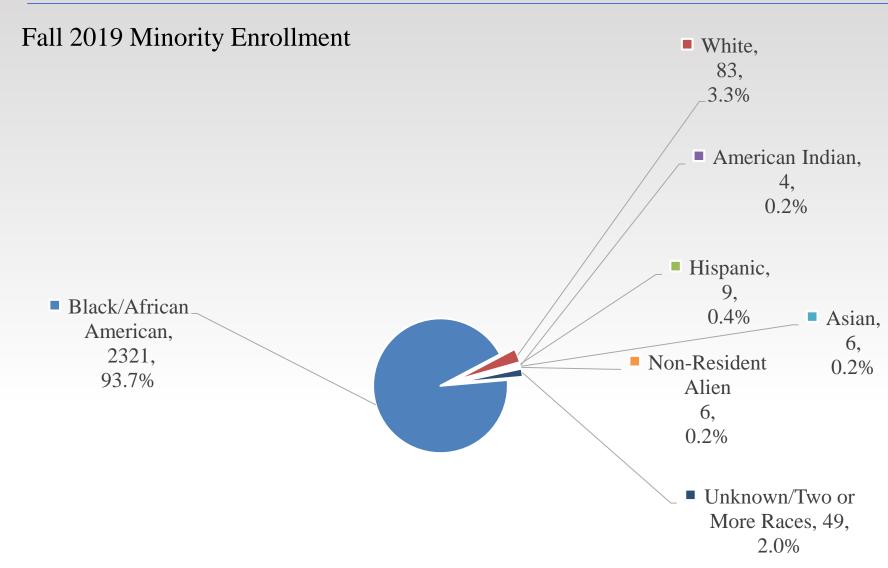




First time Freshmen (Applied, Admitted and Enrolled) Fall Semesters 2018 and 2019

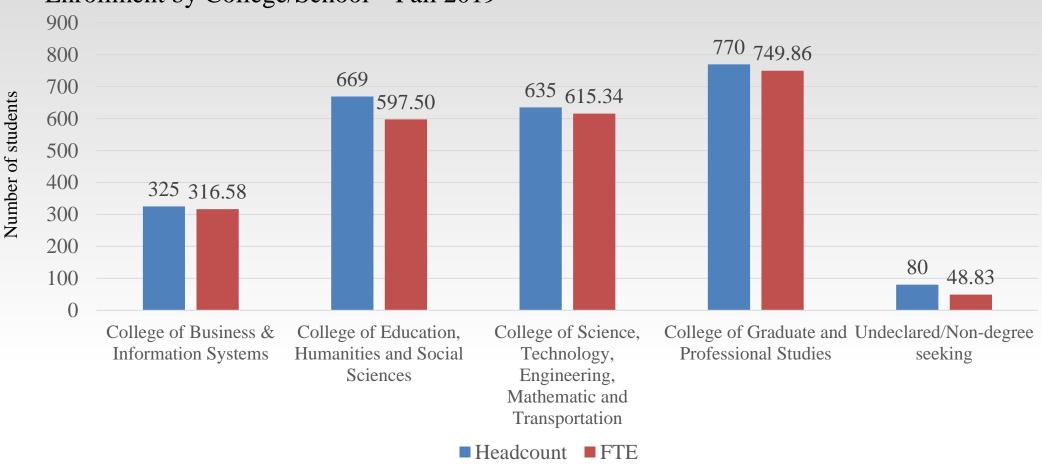






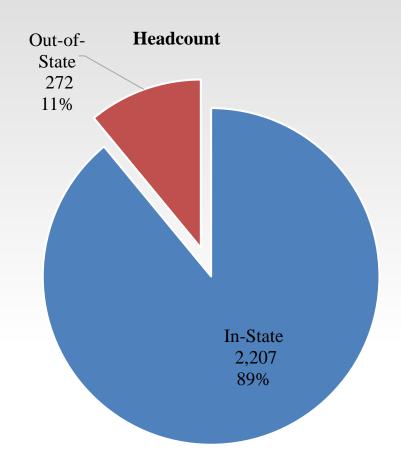


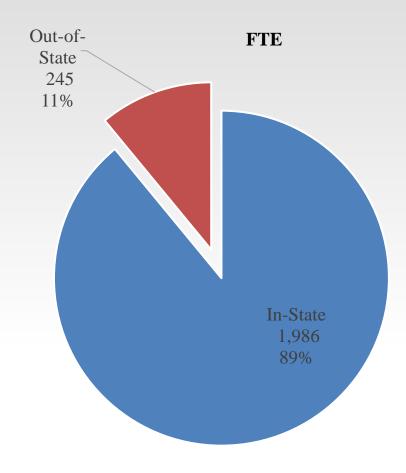




In-State vs. Out-of-State Students



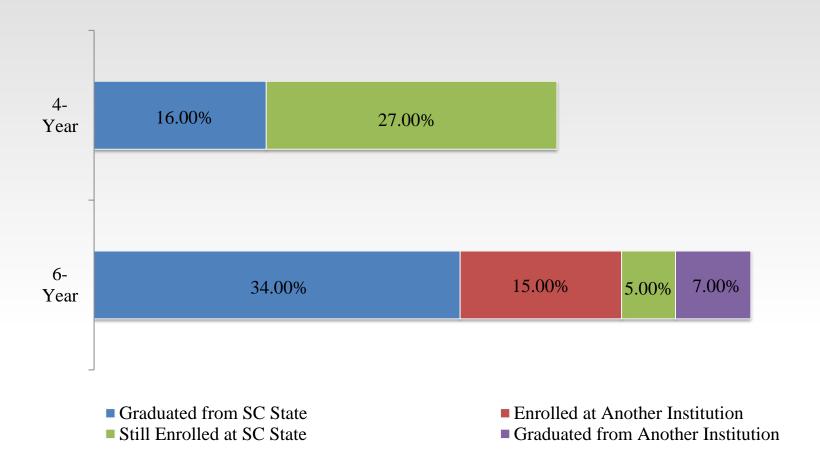




#### **Graduation Data**

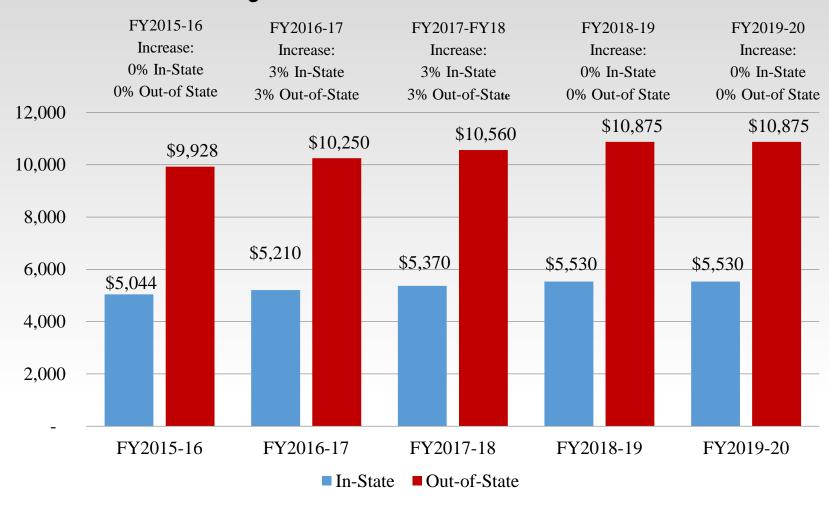


Fall 2012 First-time, Full-time Degree-Seeking Cohort (Total of 622)



### **Tuition History**





#### 2019-2020 Tuition and Fee Schedule



Full-time Undergraduate tuition and fees per semester (twelve hours or more):

|                            | Resid | Resident |    | sident |
|----------------------------|-------|----------|----|--------|
| Tuition                    | \$    | 4,764    | \$ | 10,109 |
| Per Capita Student Fees    |       |          |    |        |
| Library Fee                |       | 75       |    | 75     |
| Technology Fee             |       | 200      |    | 200    |
| Health Services Fee        |       | 120      |    | 120    |
| Student Activity Fee       |       | 80       |    | 80     |
| Museum & Planetarium Fee   |       | 35       |    | 35     |
| Athletic Fee               |       | 256      |    | 256    |
| Subtotal Fees              | \$    | 766      | \$ | 766    |
|                            |       |          |    |        |
| Full-Time Tuition and Fees | \$    | 5,530    | \$ | 10,875 |

### **Scholarships and Grants**



|                     | Students | Dollars     |
|---------------------|----------|-------------|
| Federal             |          |             |
| Pell                | 1,858    | \$1,375,860 |
| FSEOG               | 580      | 803,410     |
| Totals              | 2,438    | \$2,179,270 |
| State               |          |             |
| SC Need Based Grant | 548      | \$918,791   |
| Hope Scholarship    | 126      | 330,400     |
| Life Scholarship*   | 274      | 1,375,860   |
| Palmetto Fellows**  | 5        | 36,700      |
| SC National Guard   | 27       | 84,938      |
| Totals              | 980      | \$2,746,689 |

<sup>\*</sup> Life Scholarships include Life Enhancement

<sup>\*\*</sup> Palmetto Fellows Scholarships include Palmetto Fellows Enhancement

## **Outstanding Debt**

|                                 | Original         | FY2018-2019  | FY | 2018-2019 | FY | 2016-2017    | Principal  |    |
|---------------------------------|------------------|--------------|----|-----------|----|--------------|------------|----|
|                                 | Principal        | Principal    | ]  | Interest  |    | Total        | Due After  |    |
|                                 | Amount           | Payments     | P  | ayments   | De | bt Service   | 06/30/2019 |    |
|                                 |                  |              |    |           |    |              |            |    |
| State Institution Bonds Payable | \$<br>32,825,000 | \$ 1,475,000 | \$ | 708,800   | \$ | 2,183,800 \$ | 16,245,00  | 0  |
| Notes Payable                   | 43,471,307       | 2,410,510    |    | 589,782   |    | 3,000,292    | 33,173,62  | .1 |
| State Loans Payable             | 18,000,000       | 272,477      |    | 82,559    |    | 355,036      | 6,798,37   | 9  |
|                                 |                  |              |    |           |    |              |            |    |
| Total Bonds and Notes Payable   | \$<br>94,296,307 | \$ 4,157,987 | \$ | 1,381,141 | \$ | 5,539,128 \$ | 56,217,00  | 0  |

### **Employees**



The university has **746** employees with a total payroll of slightly more than **1.46** million per payroll (Fall 2019)

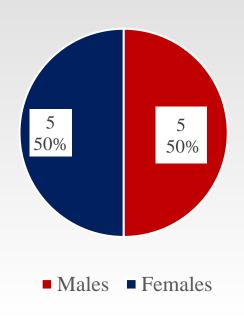
- 135 Full-Time Faculty
- 63 Part-Time Faculty
- 235 Full-Time Staff
- 313 Temporary (P14 and P13)

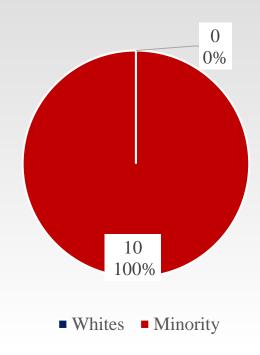
|            | Total FTEs | State FTEs | Federal FTEs | Other FTEs |
|------------|------------|------------|--------------|------------|
| Authorized | 423.98     | 223.28     | 40.27        | 160.43     |
| Filled     | 317.63     | 219.80     | 28.42        | 69.40      |
| Vacant     | 105.19     | 62.29      | 8.06         | 34.83      |

### Employees –

Overall Representation of Administration – 10 Total



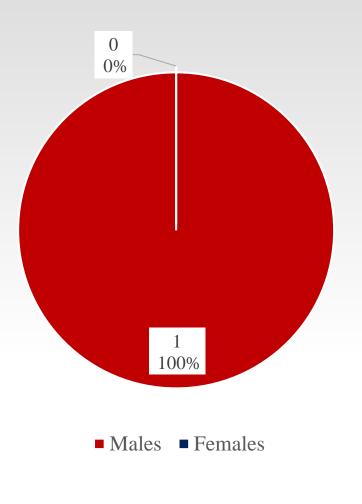


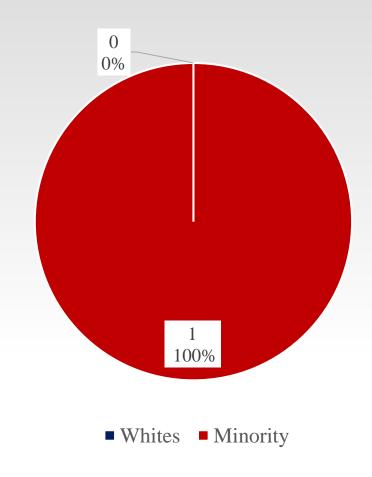


### Employees –

Academic Executive Officers Analysis Chart – 1 Total



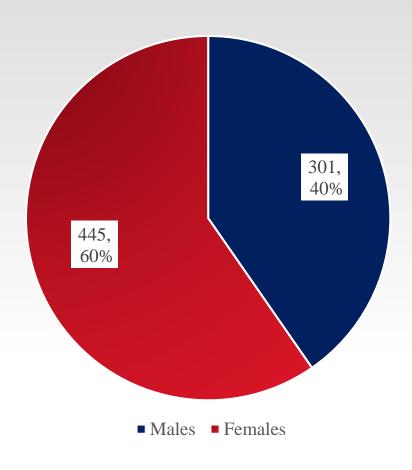


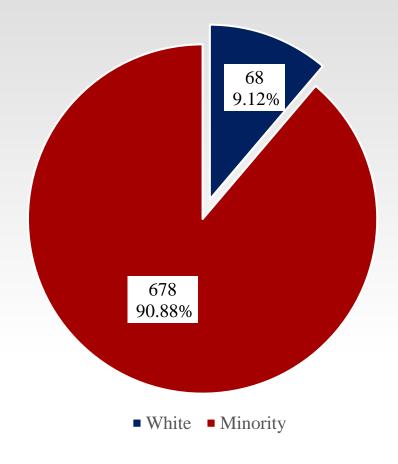


### **Employees**

Overall Representation of Employees – 746 Total







### 4% Tuition Waiver and Abatement Report



| Institutional - Undergrad |           | 2016-17           |    |    | 2017-18           |    |    | 2018-19           |    |    |
|---------------------------|-----------|-------------------|----|----|-------------------|----|----|-------------------|----|----|
| Program                   | Class     | Total<br>Students | R  | NR | Total<br>Students | R  | NR | Total<br>Students | R  | NR |
|                           | Freshman  | 2                 | 2  | 0  | 6                 | 6  | 0  | 26                | 26 | 0  |
|                           | Sophomore | 5                 | 5  | 0  | 12                | 12 | 0  | 20                | 20 | 0  |
| 4% Waivers                | Junior    | 7                 | 7  | 0  | 16                | 16 | 0  | 12                | 12 | 0  |
| 4% Waivers                | Senior    | 26                | 26 | 0  | 36                | 36 | 0  | 11                | 11 | 0  |
|                           | Other     | 3                 | 3  | 0  | 4                 | 4  | 0  | 9                 | 9  | 0  |
|                           | Total     | 43                | 43 | 0  | 74                | 74 | 0  | 78                | 78 | 0  |
|                           | Freshman  | 0                 | 0  | 0  | 6                 | 0  | 6  | 11                | 0  | 11 |
|                           | Sophomore | 3                 | 0  | 3  | 37                | 0  | 37 | 5                 | 0  | 5  |
| Full Abatements           | Junior    | 40                | 0  | 40 | 18                | 0  | 18 | 17                | 0  | 17 |
|                           | Senior    | 28                | 0  | 28 | 16                | 0  | 16 | 17                | 0  | 17 |
|                           | Other     | 0                 | 0  | 0  | 1                 | 0  | 1  | 0                 | 0  | 0  |
|                           | Total     | 71                | 0  | 71 | 78                | 0  | 78 | 50                | 0  | 50 |
|                           | Freshman  | 0                 | 0  | 0  | 3                 | 0  | 3  | 0                 | 0  | 0  |
|                           | Sophomore | 0                 | 0  | 0  | 5                 | 0  | 5  | 4                 | 0  | 4  |
|                           | Junior    | 2                 | 0  | 2  | 9                 | 0  | 9  | 6                 | 0  | 6  |
|                           | Senior    | 5                 | 0  | 5  | 6                 | 0  | 6  | 8                 | 0  | 8  |
|                           | Other     | 0                 | 0  | 0  | 0                 | 0  | 0  | 0                 | 0  | 0  |
|                           | Total     | 7                 | 0  | 7  | 23                | 0  | 23 | 18                | 0  | 18 |

R= Resident

NR= Non-Resident

#### **Criterion for Tuition Waivers Awards**



SC State tuition waivers are currently limited to special in-state populations as required by South Carolina Commission on Higher Education or other South Carolina governing agency.

- Firefighters/Police
- Senior Citizens
- Veterans

SC State tuition waivers are only awarded to:

- In-state students and
- Represent a maximum amount equal to in-state tuition

For fiscal year FY18-19 the maximum abatement amount was \$9,528 per year (\$4,764 per semester).

### **Tuition Waivers FY2018-19**



|                 |        | Students | Dollars   |
|-----------------|--------|----------|-----------|
| Employee        |        | 19       | \$ 41,841 |
| Senior Citizens |        | 10       | 28,797    |
| Veterans        |        | 78       | 762,544   |
|                 | Totals | 107      | \$833,182 |

#### **Criterion for Abatement Award**



Section 59-112-70 of the Code of Laws of South Carolina provides that the governing boards of each institution "are authorized to adopt policies for the abatement of a part or all of the out-of-stare rates for students who are recipients of scholarship aid."

SC State tuition abatements are only awarded to:

- · Out-of-state students and
- Represent a maximum amount equal to the difference between in-state and out-of-state tuition.

Students awarded an abatement must have at minimum a qualifying \$500 institutional scholarship. Abatements are apportioned among eligible areas including, but not limited to the:

- Honors Program
- Student Government Association
- Band
- Athletics

For fiscal year FY18-19 the maximum abatement amount was \$10,690 per year (\$5,345 per semester).

#### **Abatement Awards FY2018-19**



#### **University Abatements**

| _             | Students    | <b>Dollars</b> |
|---------------|-------------|----------------|
| Full          | 50          | \$486,395      |
| Partial _     | 18          | 102,825        |
| Totals        | 68          | \$589,220      |
|               |             |                |
| Athletics     | 40          | \$321,970      |
| Non-athletics | 28          | 267,250        |
| Total         | <b>s</b> 68 | \$589,220      |

### **Abatement Awards FY2018-19**



#### **Athletic Abatements**

|         | _             | Students | Dollars   |
|---------|---------------|----------|-----------|
| Full    |               | 22       | \$219,145 |
| Partial | _             | 18       | 102,825   |
|         | <b>Totals</b> | 40       | \$321,970 |

## **Capital Project**



| Project<br>Number | Project Name   | Current Approved<br>Budget | Year-To-Date<br>Expenditures | Balance          | Status |
|-------------------|--|----------------------------|------------------------------|------------------|--------|
|                   | James E Clyburn Transportation Research and Conference |                            |                              |                  | Non-   |
| 9573              | Center Construction                                    | \$ 23,482,001.45           | \$ 11,974,670.21             | \$11,507,331.24  | Active |
|                   |  |                            |                              |                  |        |
| 9648              | 1890 Extension Annex Construction                      | 3,300,000.00               | 2,937,249.69                 | 362,750.31       | Active |
|                   |  |                            |                              |                  |        |
| 9649              | Camp Daniels 1890 Extension Facility Construction      | 3,600,000.00               | 3,530,614.92                 | 69,385.08        | Active |
|                   |  |                            |                              |                  |        |
| 9651              | Charleston 1890 Extension Center Construction          | 6,094,784.00               | 219,897.10                   | 5,874,886.90     | Active |
|                   | Agency Total   | \$ 36,476,785.45           | \$ 18,662,431.92             | \$ 17,814,353.53 |        |

#### Maintenance



- SC State University has a maintenance plan which includes a review of the facilities portfolio identifying all facility related renewal needs (deferred, capital renewal and capital improvements)
  - Over a pre-defined period of time
  - Based on State required State Building Condition Survey
- C&W Services (UNICCO at the time) completed the facilities assessment. This assessment is updated every year as projects are completed.
  - As projects are completed
  - · As new needs are identified
- Current Facilities Condition Assessment (FCA) identifies current assessment of \$44M in capital maintenance needs.
- In FY16-17, SC State University spent \$1,601,578 on maintenance needs. The University has an additional \$1,224,616 in ongoing projects.

